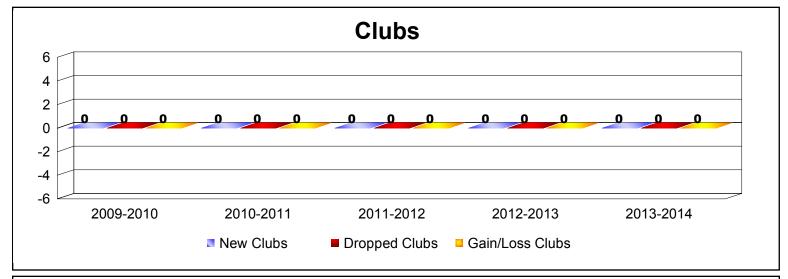
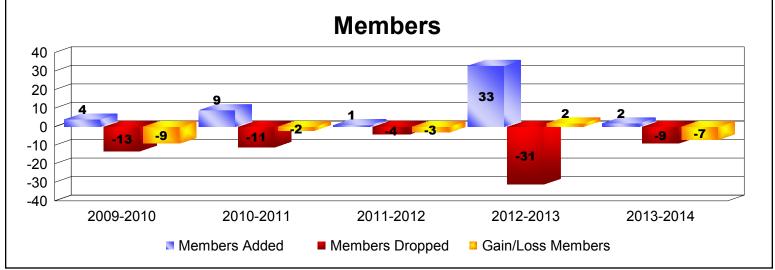
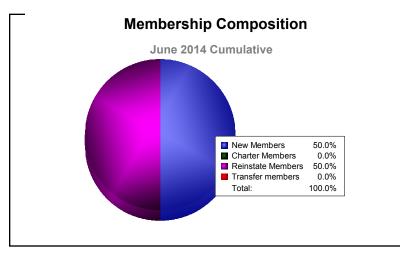
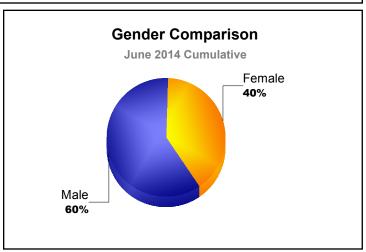
Year	New Clubs	Dropped Clubs	Gain/ Loss Clubs	New Members	Charter Members	Reinstate Members	Transfer Members	Total Member Added	Total Members Dropped	Gain/ Loss Members
2009-2010	0	0	0	2	0	2	0	4	-13	-9
2010-2011	0	0	0	5	0	4	0	9	-11	-2
2011-2012	0	0	0	1	0	0	0	1	-4	-3
2012-2013	0	0	0	3	0	30	0	33	-31	2
2013-2014	0	0	0	1	0	1	0	2	-9	-7
Average	0	0	0	2	0	7	0	10	-14	-4



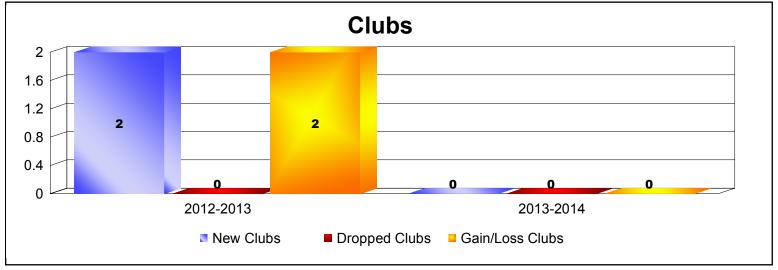


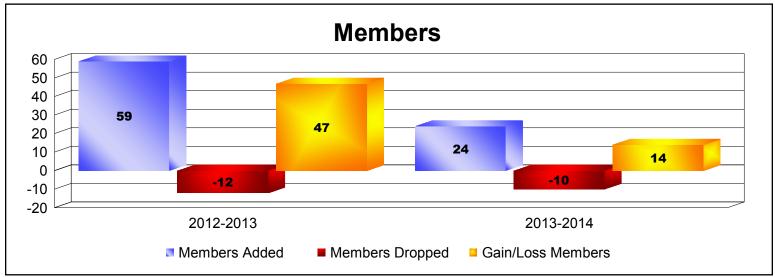


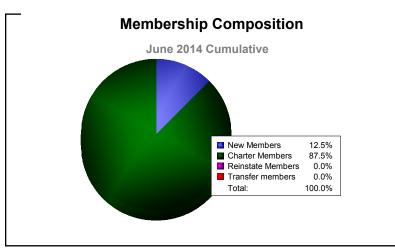


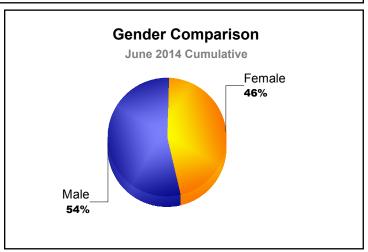
MBR0065 Page 1 of 5 9/2/2014 12:31:10PM

Year	New Clubs	Dropped Clubs	Gain/ Loss Clubs	New Members	Charter Members	Reinstate Members	Transfer Members	Total Member Added	Total Members Dropped	Gain/ Loss Members
2012-2013	2	0	2	0	59	0	0	59	-12	47
2013-2014	0	0	0	3	21	0	0	24	-10	14
Average	1	0	1	2	40	0	0	42	-11	31



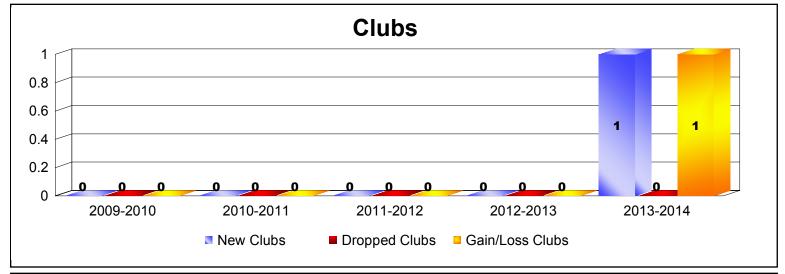


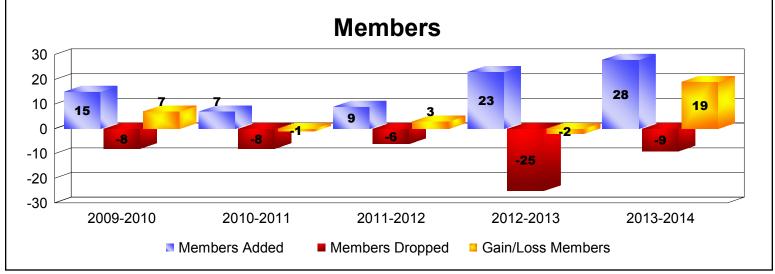


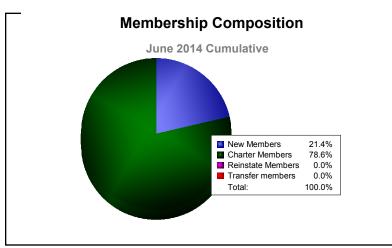


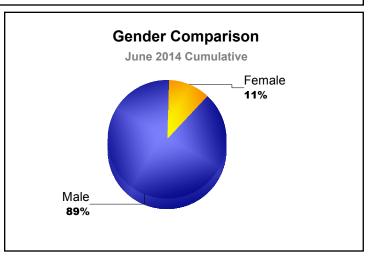
MBR0065 Page 2 of 5 9/2/2014 12:31:10PM

Year	New Clubs	Dropped Clubs	Gain/ Loss Clubs	New Members	Charter Members	Reinstate Members	Transfer Members	Total Member Added	Total Members Dropped	Gain/ Loss Members
2009-2010	0	0	0	6	0	7	2	15	-8	7
2010-2011	0	0	0	4	0	0	3	7	-8	-1
2011-2012	0	0	0	9	0	0	0	9	-6	3
2012-2013	0	0	0	5	0	18	0	23	-25	-2
2013-2014	1	0	1	6	22	0	0	28	-9	19
Average	0	0	0	6	4	5	1	16	-11	5



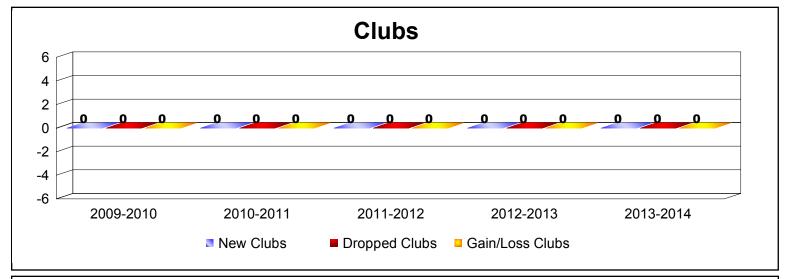


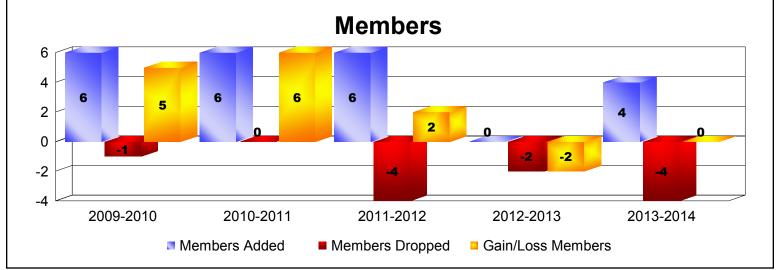


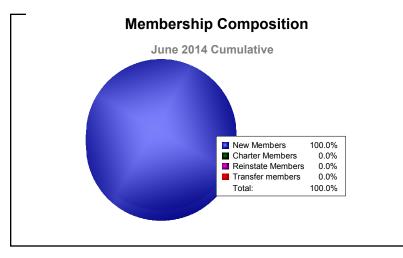


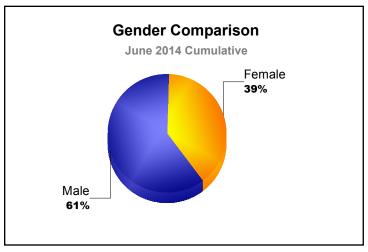
MBR0065 Page 3 of 5 9/2/2014 12:31:10PM

Year	New Clubs	Dropped Clubs	Gain/ Loss Clubs	New Members	Charter Members	Reinstate Members	Transfer Members	Total Member Added	Total Members Dropped	Gain/ Loss Members
2009-2010	0	0	0	6	0	0	0	6	-1	5
2010-2011	0	0	0	6	0	0	0	6	0	6
2011-2012	0	0	0	6	0	0	0	6	-4	2
2012-2013	0	0	0	0	0	0	0	0	-2	-2
2013-2014	0	0	0	4	0	0	0	4	-4	0
Average	0	0	0	4	0	0	0	4	-2	2



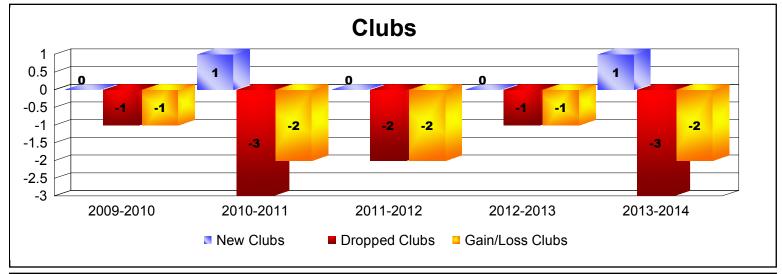


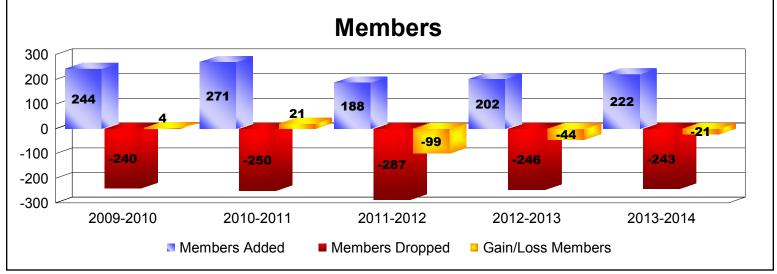


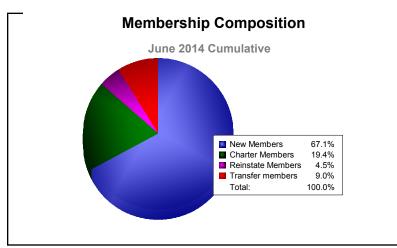


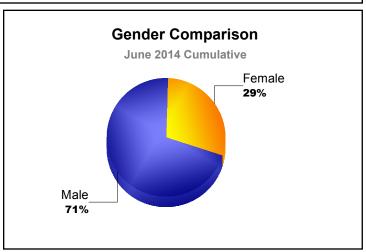
MBR0065 Page 4 of 5 9/2/2014 12:31:10PM

Year	New Clubs	Dropped Clubs	Gain/ Loss Clubs	New Members	Charter Members	Reinstate Members	Transfer Members	Total Member Added	Total Members Dropped	Gain/ Loss Members
2009-2010	0	-1	-1	208	0	8	28	244	-240	4
2010-2011	1	-3	-2	208	26	4	33	271	-250	21
2011-2012	0	-2	-2	163	1	4	20	188	-287	-99
2012-2013	0	-1	-1	176	0	2	24	202	-246	-44
2013-2014	1	-3	-2	149	43	10	20	222	-243	-21
Average	0	-2	-2	181	14	6	25	225	-253	-28









MBR0065 Page 5 of 5 9/2/2014 12:31:10PM